

**GOOD-ARK Electronics** 

## 1A,50-1000V Standard Rectifiers

#### **Features**

- Low leakage current
- Low forward voltage drop
- Glass passivated chip junction
- Moisture sensitivity: level 1, per J-STD-020
- Halogen-free according to IEC 61249-2-21 definition
- High temperature soldering guaranteed: 260°C/10 seconds
- AEC-Q101 qualified



### **Applications**

For use of general purpose rectification in lighting, cellular phone, portable device, power supplies and other consumer applications.

Maximum Ratings & Electrical Characteristics(TA=25°C unless otherwise noted)									
Parameter	Symbol	ASGP1A	ASGP2A	ASGP3A	ASGP4A	ASGP5A	ASGP6A	ASGP7A	Unit
Maximum repetitive peak reverse voltage	Vrrm	50	100	200	400	600	800	1000	V
Maximum RMS voltage	V <sub>RMS</sub>	35	70	140	280	420	560	700	V
Maximum DC blocking voltage	V <sub>DC</sub>	50	100	200	400	600	800	1000	V
Maximum average forward rectified current	I <sub>F(AV)</sub>				1				А
Peak forward surge current,8.3ms single half sine-wave superimposed on rated load per diode	Ifsm	25				A			
Operating junction temperature range	TJ	-55 to +150			°C				
Storage temperature range	Тѕтс	-55 to +150				°C			

Thermal-Mechanical Specifications (TA=25°C unless otherwise noted)					
Parameter	Symbol	Тур	Unit		
Thermal Resistance, Junction to Ambient	Reja	120	°C /W		
Thermal Resistance, Junction to Case	Rejc	40	°C /W		
Thermal Resistance, Junction to Lead	R <sub>θJL</sub>	40	°C /W		



# ASGP1A thru ASGP7A GOOD-ARK Electronics

Electrical Specifications(TA=25°C unless otherwise noted)														
Parameter	Symbol	Test Conditions	ASGP1A	ASGP2A	ASGP3A	ASGP4A	ASGP5A	ASGP6A	ASGP7A	Unit				
Forward Drop Voltage	VF	I⊧=1A				1.1				V				
Reverse leakage current @V <sub>R</sub>	IR	TJ =25℃				5				uA				
		T」=125℃				50				uA				
Typical junction capacitance	CJ	4.0 V 1 MHZ	5			pF								
Typical reverse	trr	I <sub>F</sub> =0.5A,												
		I <sub>R</sub> =1.0A,	1.8						uS					
recovery time		I <sub>RR</sub> =0.25A												

Note:

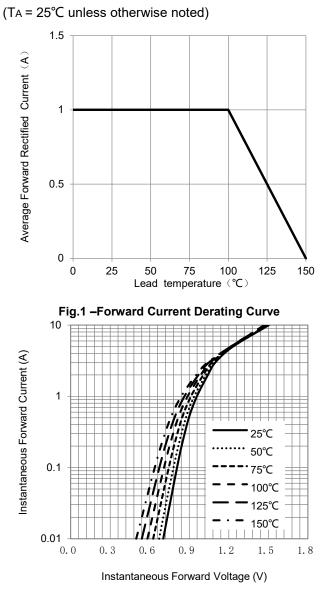
1. Mounted on copper pad area of 0.2x0.2" (5.0 x 5.0mm) to each terminal.



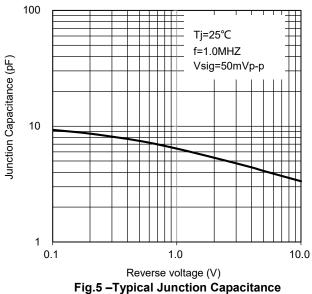
# ASGP1A thru ASGP7A

**GOOD-ARK Electronics** 

#### **Ratings and Characteristics Curves**







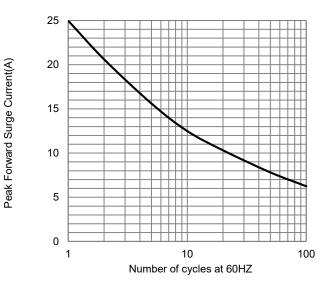
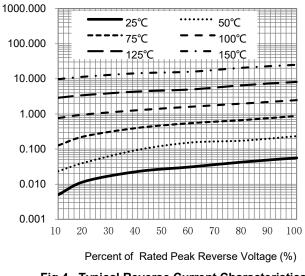


Fig.2 – Maximum Non-Repetitive Surge Current





Instantaneous Reverse Current (uA)

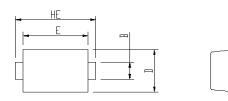


# ASGP1A thru ASGP7A GOOD-ARK Electronics

### Package Outline Dimensions

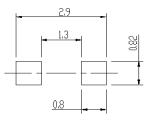
in inches (millimeters)

### eSGP (SOD-323F)



Package	Unit	:mm	Unit	inch
eSGP	MIN	MAX	MIN	MAX
А	0.9	1.08	0.035	0.043
В	0.5	0.7	0.020	0.028
С	0.1	0.25	0.004	0.010
D	1.4	1.6	0.055	0.063
E	2.0	2.2	0.079	0.087
L	0.35	0.65	0.014	0.026
HE	2.4	2.8	0.094	0.110

Soldering footprint



# **Revision History**

Document Version	Date of release	Description of changes
Rev.A	2021.06.01	Released Datasheet
Rev.B	2023.10.24	Modify document format



## ASGP1A thru ASGP7A

**GOOD-ARK Electronics** 

#### **Disclaimers**

These materials are intended as a reference to assist our customers in the selection of the Suzhou Good-Ark product best suited to the customer's application; they do not convey any license under any intellectual property rights, or any other rights, belonging to Suzhou Good-Ark Electronics Co., Ltd.or a third party.

Suzhou Good-Ark Electronics Co., Ltd. assumes no responsibility for any damage, or infringement of any thirdparty's rights, originating in the use of any product data, diagrams, charts, programs, algorithms, or circuit application examples contained in these materials.

All information contained in these materials, including product data, diagrams, charts, programs and algorithms represents information on products at the time of publication of these materials, and are subject to change by Suzhou Good-Ark Electronics Co., Ltd. without notice due to product improvements or other reasons. It is therefore recommended that customers contact Suzhou Good-Ark Electronics Co., Ltd. or an authorized Suzhou Good-Ark Electronics Co., Ltd. for the latest product information before purchasing a product listed herein. The information described here may contain technical inaccuracies or typographical errors. Suzhou Good-Ark Electronics Co., Ltd. assumes no responsibility for any damage, liability, or other loss rising from these inaccuracies or errors. Please also pay attention to information published by Suzhou Good-Ark Electronics Co., Ltd. by various means, including our website home page. (http://www.goodark.com)

When using any or all of the information contained in these materials, including product data, diagrams, charts, programs, and algorithms, Please be sure to evaluate all information as a total system before making a final decision on the applicability of the information and products. Suzhou Good-Ark Electronics Co., Ltd. assumes no responsibility for any damage, liability or other loss resulting from the information contained herein.

The prior written approval of Suzhou Good-Ark Electronics Co., Ltd. is necessary to reprint or reproduce in whole or in part these materials.

Please contact Suzhou Good-Ark Electronics Co., Ltd. or an authorized distributor for further details on these materials or the products contained herein.